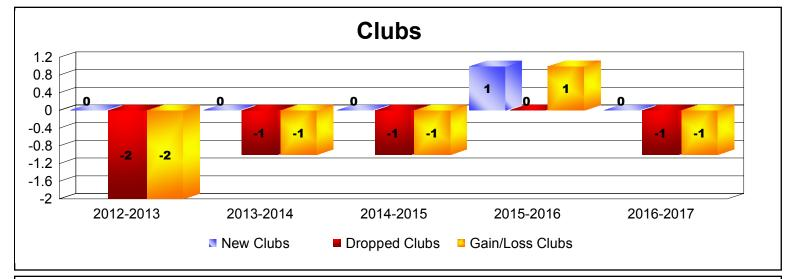
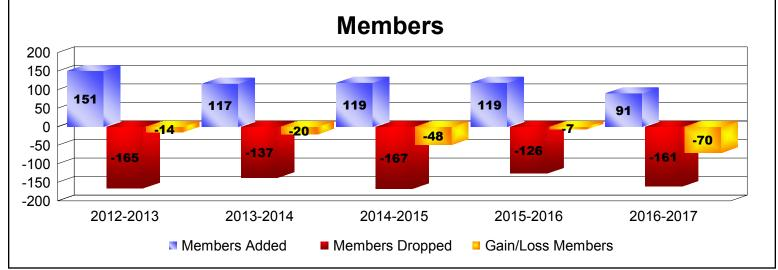
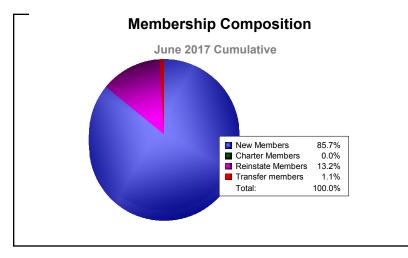
District 15

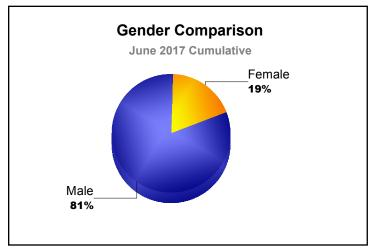
As of June 2017 Cumulative

Year	New Clubs	Dropped Clubs	Gain/ Loss Clubs	New Members	Charter Members	Reinstate Members	Transfer Members	Total Member Added	Total Members Dropped	Gain/ Loss Members
2012-2013	0	-2	-2	123	0	7	21	151	-165	-14
2013-2014	0	-1	-1	102	0	9	6	117	-137	-20
2014-2015	0	-1	-1	106	0	6	7	119	-167	-48
2015-2016	1	0	1	81	25	8	5	119	-126	-7
2016-2017	0	-1	-1	78	0	12	1	91	-161	-70
Average	0	-1	-1	98	5	8	8	119	-151	-32









MBR0065 Page 1 of 1 7/21/2017 12:48:28PM